
Communicating with your deaf child in...



Contents

- 3 Contents
- 5 Introduction
- 5 How to use this book
- 6 Chapter 1: Leisure
- 10 Chapter 2
 Clothing and dressing for different occasions
- 16 Chapter 3
 Food preparation and home chores
- 22 Chapter 4
 Time
- 28 Chapter 5
 Home management and social responsibility
- 34 Chapter 6
 Going to school

Introduction

This book is for parents with a basic knowledge of Kenyan Sign Language (KSL) who want to develop their KSL skills to communicate at a more advanced level with their deaf children using simple phrases and sentences.

The chapters are based on what the parents of deaf children at our partner organisations told us when we asked them about the areas of family, community and social life they wanted to discuss with their children.

We want this book to:

- Empower families to improve their communication skills
- Ensure deaf children are included in their family life and in their communities
- Empower deaf children to express their own views and values and develop the social skills they need to lead independent lives
- Allow deaf children to fulfil their potential

How to use this book

Sign language is a visual language using gestures and facial expressions to communicate. The pictures in this book show you how to make different signs. The arrows show you how you should move your hands as you make each sign.

A teacher or trainer should demonstrate the signs for you. There is space on each page for you (or the teacher or trainer) to write the signs, phrases and sentences in your own local language.

This is your book. Please take it home and practise what you have learned.

Chapter one

Leisure



Leisure

Leisure time
Local language:



Making beads



Playing football



Watching TV




Skipping the rope



Riding bicycle



Swimming



Running



Reading storybook

Sign out the following sentences.



Book



read



good



time



Reading a book is a good way to spend your leisure time.

Local language:



Swim









no

Don't swim alone there in the river.

Local language:











Game you like more which

Which game do you like the most?

Local language:

Activity 2

Make similar sentences with your trainer.

Sign out about what your child likes to do for leisure.

Activity 4

Sign out sentences based on the picture below:



Sentences









Time you bicycle ride careful

a) When riding your bicycle be careful.

Local language:

'My son is very rough when playing with others and they fear him a lot. How can I control his behaviour?' Mother, Mumias



b) Play with your sister and brother well.

Local language: _____



c) Avoid fighting and abusing others.

Local language: _____



d) Please bath after playing.

Local language:

Chapter Two

Clothing and dressing for different occasions



Shirt







Blouse




Dress



Sweater



T-shirt



Cap



Pants



Socks



Trousers



Tie

Dressing for different occasions



Kanzu



Nurse uniform

•••••



School uniform

.....



Wedding gown

.....



Mechanic's overalls



Maasai warrior's attire

Colours and other features related to clothes



Colour



Blue



Black



White

•••••



Green



Stripes



Red



Flowered




Polka dotted



Yellow

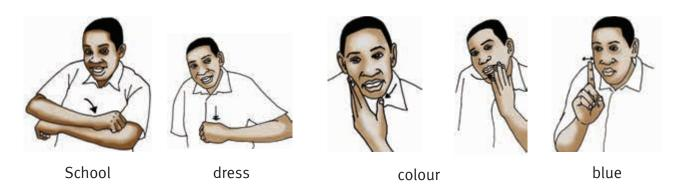
Look around the room and try to describe the different clothes that people are wearing. Use sign only.

Sentences



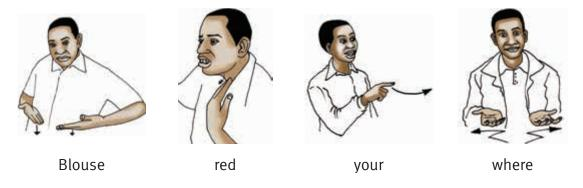
Your T-shirt is striped.

Local language:



The school tunic is blue.

Local language: _____



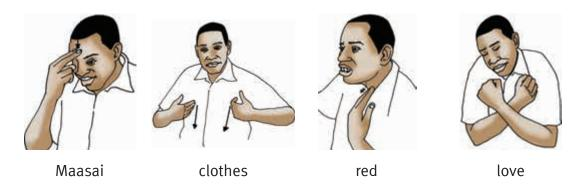
Where is your red blouse?

Local language:



My father has a beautiful green sweater.

Local language: _____



Maasai love red clothes.

Local language: _



Uniform



blue






colour



good


Blue uniforms look good.



beautiful

The white wedding gown is so beautiful.

Local language: _____



Your uniform is clean.

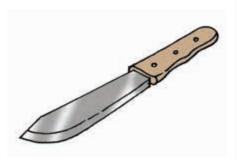
Local language:

Activity 2

Make five sentences each using the examples above.

Chapter Three

Food preparation and home chores













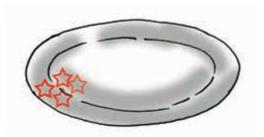
Knife

Sufuria

Sieve











Spoon

Fork

Plate

How do we make tea?





'It is hard involving my deaf child in activities like cooking since I always point at things and do not know the signs to use.' Parent, Mumias

Tea make how















First

st milk

water

mix

Step one: Mix water and milk.

Local language:









Wait

t boil

add

tea leaves

Step two: Bring to boil and add tea leaves.

Local language: _____











Leave

boil

minute

five

sieve

Step three: Let it boil for 5 minutes then sieve.

Local language:









Cup

pour

sugar

add

Step four: Serve hot and add sugar to taste.

Local language:

Key Points to Remember:

Deaf children can learn a lot from watching you doing the cooking in your own kitchen. Always involve them when you are cooking and explain the simple processes.

Activity 1

Try explaining how the following local foods are made:

- a) Ugali
- b) Irio
- c) Githeri
- d) Any Maasai food

Helping at home





Help



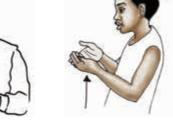


Work Which

Local language:









Sweep

Help









Utensils wash clean



Chapter Four



Time

Time
Local language:



Morning



Afternoon

......



Evening



Daytime



Today



Yesterday



Night



Month



Week



Hour



Minutes

•••••

Telling the Time







Time

seven









three

half

Key points to remember:

- Always use the sign 'Time' first when you want to sign the time in KSL. This helps the child to understand the context for the numbers that follow.
- When signing the time in KSL, it is common to use approximations of the time rather than the exact minutes.
- Use 'fifteen' or 'forty-five' to indicate quarter past or quarter to. For example, 'Time Nine Fifteen' or 'Time Eight Forty-Five'.
- You should indicate whether it is morning or evening for clarity.

Activity 1

Try signing out the following times on the clocks below:









Conversation:





time



what





Hallo

.

Hallo, what time is it now?







eleven



half



Time

It is half past eleven.

Local language: _____











Me

late

food

I am late for cooking food.

Local language:











Time


one

afternoon

far

1pm is a long way off.

Days of the week



Monday



Tuesday



Wednesday



Thursday



Friday



Saturday



Sunday

Activity 2

Sign out sentences with the time and days of the week based on the following pictures:

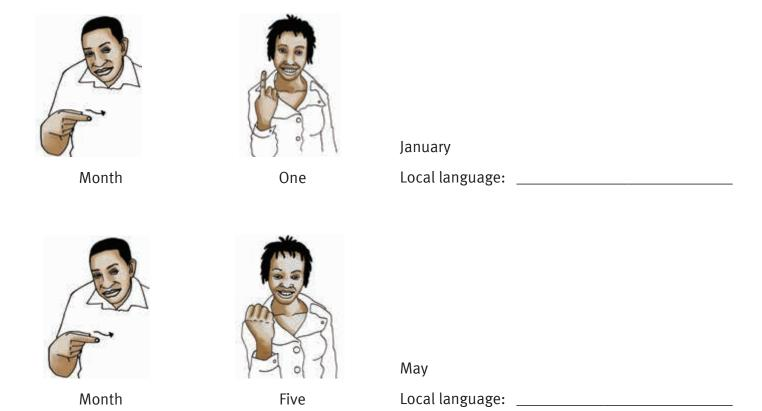




Key point to remember:

The signs for months are made by using the sign for 'month' followed by the number of the month. (January is month one...December is month twelve.)

For example:




Activity 3

Pick a card with a month written on it. Sign out the month and any activity you know happens in that month. It could be a birthday, school term starting, planting season, holiday time, rainy season, etc. Play this game with your children at home too.



Chapter Five

Home management and social responsibility















Work

Share







Care

Help

Show

Sentences









Time

two

always

COW





water

give

Always give the cow water at two pm.









House

keep

clean

must

Always keep the house clean.

Local language: _____









farm go

today

Today all of us are going to the farm.

Local language: _____









Wash

same

iron

clothes

Wash and iron the clothes.

Local language:

Sign out some of the home responsibilities you would like to teach your deaf child.



Social responsibility.

Local language:



Keep the environment clean.

Local language: _____



Use water wisely.









People

other

respect

must

Respect other people.

Local language:











Tree

many

plant

plant

but





cut

avoid


Plant trees and avoid cutting trees.

Local language:

Using the pictures below, sign out how you would communicate with your deaf child about social responsibility.










Chapter Six

Going to School





Rules



Learn



Class



Subject



Mathematics



English



Science



Religious Studies



Social Studies

'How do I sign about school to my deaf girl? I mean the subjects and if she is well at school?'

Parent, Mumias

Sentences











Monday

Friday

school

always

go

Go to school from Monday to Friday.

Local language: _____









School

go

early

must

Go to school early.

Local language: _____









Stay

clean

same

smart

Be clean and smart always.









Polite

always

you

must

Be kind and polite to others.

Local language: _____











School

compound

always

keep

clean

Keep the school compound clean.

Local language: _____











Teacher

all

you

must



obey

Obey all the teachers.

Practise signing out the conversation below:

Father: Hallo M-A-R-Y Local language: _____

Mary: Hallo Father Local language: ______

Father: School How Local language: _____

Mary: Fine Food Eat Well Learn Well But... Local language: _____

Father: But What... Any Problem Local language: ______

Mary: Me Want Book Write-In Toothpaste

Pen Ruler Same Pocket Money Local language: _____

Father: OK Worry Nothing Me Buy All Today Local language: _____

Signs to help you











Toothpaste

Pen

Ruler

Problem

Learn

Use the signs below to make sentences to your deaf child about school.











See

Teacher

.....

Pass Exam


Education





Friend

Respect









Deaf Child Worldwide

37–45 Paul Street, London EC2A 4LS
Deaf Child Worldwide is the international arm of
the National Deaf Children's Society (NDCS)
NDCS is a registered charity in England and Wales
no. 1016532 and in Scotland no. SC040779.