Week 4 Game 10 Word making machine

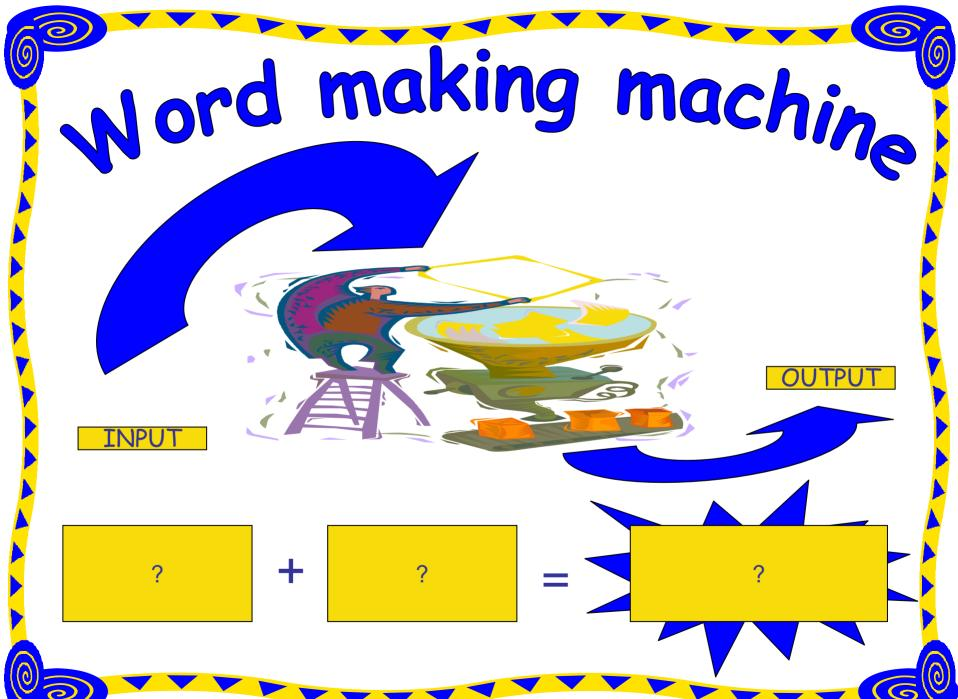
Aim:

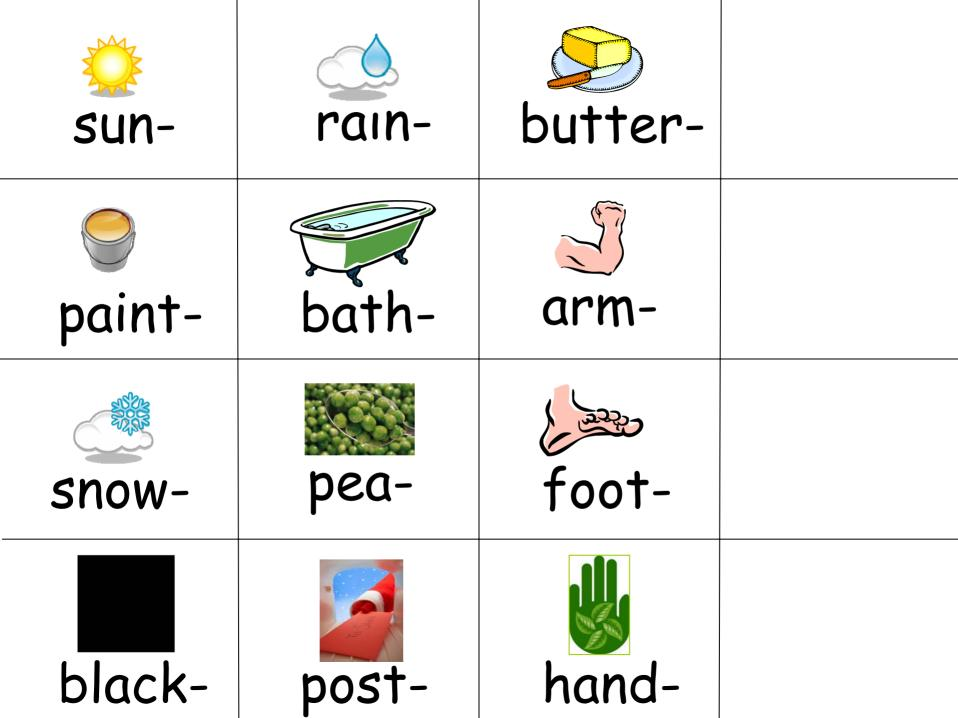
To give children practice in building compound words


Number of players: 2 How to play:

1.Make 3 piles of cards - beginnings (e.g. 'sun-')
ends (e.g. '-hat')
and complete compound words (e.g. 'sunhat').

- 2. The children are each given half of the 'beginnings' cards and half of the 'ends' cards and take it in turns to try to make a compound word by matching a 'beginning' and an 'end' from their pile and then putting them onto the board.
- 3. They then check with the compound word pack and find the card which matches the compound word they have made on the board . The child who makes the compound word keeps the compound word card.
- 4. If the word they have made does not match any compound words, they take their cards back and the next child has a turn. The child with the most compound word cards at the end wins.



































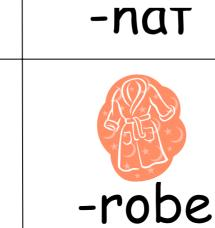








-mat







raincoat



peanut



rain-hat



peapod



bathmat



post-box



bathrobe



post-office



football



buttercup



footstool



armchair



handbag



armband



handrail



sunflower



snowman



sun-bed



snowflake



paintbrush



blackbird



paint-pot



blackberry

List of compound words

sunflower sun-bed paintbrush paint-pot snowman snowflake blackbird blackberry raincoat rain-hat bathmat bathrobe

peanut peapod post-box post-office butterfly buttercup armchair armband football footstool handbag handrail