Week 6 Game 13 Past and Present Tense Dominoes

Aim:

To give children practice in reading verbs in the past and present tenses

Number of players: 2

How to play:

- 1. Divide the cards between the players.
- 2. The first child places a card on the table.
- 3. The second child looks at his/her cards and tries to place a matching card onto the first card.
- 4. If s/he succeeds, it is the first child's turn to find a card to match those on the table from his/her cards.
- 5. If s/he cannot find it, the first child tries to find a matching card.
- 6. The winner is the first child to use all of his/her cards.

N.B.

- Verbs in present tense and regular past tense are written on cards.
- The words 'Past' and 'Present' are written on separate cards together with a picture of a verb.
- Verbs appear in both the present and past tense.
- The child's task is to match the verb tense with the correct picture and time

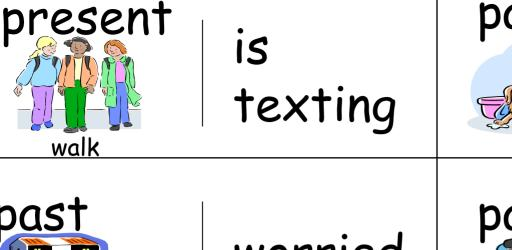
(e.g. 'kicked' / Past 🐔).

There are 24 verbs targeted in each of the two games -

Game 1 = slides 2, 3 & 4;

Game 2 = slides 5, 6 & 7.

The 'Dominoes' create a circuit of 24 cards.





worried

look



paint resent

played



jumped

climb resent


watch

is emptying



enjoyed

past	danced	present	skated
present	is kissing	past enjoy	looks
past worry	cleaned	past jump	packed
present	is helping	present	is combing














painted

watches





ironed

washed



dance



skate

helped combed empty play past present packing cleaning enjoy present present looked kissed worry jump

is

skating

past

lick

dancing

present

past

paint

past past walked washing comb help present present looks is painting pack clean past bast

kiss

present

dance

packed

ironing

climbed

watched

look

present

skate

past walk	licked	present painted
present	plays	present emptied
climb	texted	past enjoys pack
past watch	is worrying	present is jumping