Communicating with your deaf child in...



Contents

- 3 Contents
- 5 Introduction
- 5 How to use this book
- 6 Chapter 1: Friends and Family
- 12 Chapter 2
 Going Shopping
- 20 Chapter 3
 The world around and far away
- 28 Chapter 4
 Children's Rights
- 34 Chapter 5
 Health
- 42 Chapter 6
 Express Yourself



Introduction

This book is for parents with a basic knowledge of Kenyan Sign Language (KSL) who want to develop their KSL skills to communicate at a more advanced level with their deaf children using simple phrases and sentences.

The chapters are based on what the parents of deaf children at our partner organisations told us when we asked them about the areas of family, community and social life they wanted to discuss with their children.

We want this book to:

- Empower families to improve their communication skills
- Ensure deaf children are included in their family life and in their communities
- Empower deaf children to express their own views and values and develop the social skills they need to lead independent lives
- Allow deaf children to fulfil their potential

How to use this book

Sign language is a visual language using gestures and facial expressions to communicate. The pictures in this book show you how to make different signs. The arrows show you how you should move your hands as you make each sign.


A teacher or trainer should demonstrate the signs for you.

There is space on each page for you (or the teacher or trainer) to write the signs, phrases and sentences in your own local language.

This is your book. Please take it home and practise what you have learned.

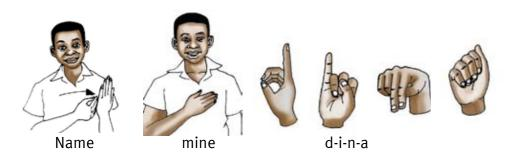
Chapter one

Friends and Family




Let's be friends.

Local language:




My name is dina.

Local language: _



What is your name?

Local language: _



How are you?

Local language: _


Other friendship signs




Behaviour



Good







Polite








Other

friendship signs







Local language:





You and I are friends now. Local language: ____







Where is your home?

Local language:











Please give me your book. Local language:



You





good

Thank you, you behaved well. Local language: _







j-u-m-a

Friend

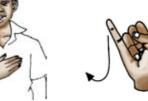
your

who

Who is your friend?









Local language:





Friend mine

My friend is called juma.

Local language:

Activity 1

Task 1: In pairs practise greetings and introducing your friend to the group.








Greeting

Task 2: Role play Your deaf child has come home with a friend. You as a parent are asking him/her about his new friend. Sign out your questions to him.

Family relations

I can't explain to my deaf child how she is related to the other extended family members. **Parent Mumias**



Other family signs





Parent







Activity 2
Use the signs given to sign out the sentences the son and father are saying.





Activity 3

Try describing in KSL the following relations to your deaf child.

- Aunt
- Cousin
- Grandmother
- Uncle

Chapter two

Going Shopping




Market



Orange

.....





Irish Potato



Sukuma



Tomato



Sweet potato



Sugar





Bread



How can I sign things I want from the local market Mother of deaf girl, Ngong Kajiado



Milk

Meat



Rice







Flour



Tea Leaves

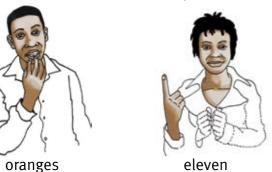


Price list

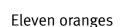
.....

MAKING PLURALS part one

You can use numbers to make plurals in KSL:



How do I tell my deaf child the amount of milk sugar or meat I need from the market? parent Kajiado



Local language:










Wash six tomatoes and bring

Local language:









buy

Buy 3 packets of milk

Local language: _

Activity 1

Practise making sentences in KSL each showing plural using numbers We sometimes buy items in Kilograms and Litres The signs given below will help you make more sentences











One shilling

How much?









Buy

Buy 1kg of Sugar.

Local language: ___









Milk

How much do 6 packets of milk cost?

Local language:







Ask and check if you have the correct change. Local language:

Activity 2

Sign out how you would send a deaf child to the shop to buy the following at one trip:

- 2kg of sugar, 2 packets of milk, 1 cabbage and 5 tomatoes with 500 shillings
- 1 loaf of bread, two oranges
- Rice, salt, tea leaves and sweet potatoes

Being specific with what you want



Flour



Ugali





.....







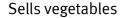
People at the market

Work

Local language:

Market





.....



Repairs bicycles/cars

.....



Shaves people


•••••

Activity 3


Use the picture below to make sentences on how you would send your child to any of the people on the market.




Important verbs to know



Practising sentences on sending your child to the market place



ocal language:	
----------------	--



Buy half a kilogram of meat and bring back 30 shillings change.

$1 \wedge c$	۱c٠	language:	
LU	Jaι	ializuaze.	

Key points to remember

- When signing information to a deaf child use short pauses to separate the various instructions you want carried out.
- Not all people at the market will know Kenyan Sign Language, therefore as you sign to the deaf child, let him write out what you need from the market if the items are many. This will help you cross check if what he writes is what you need and also help him communicate to the people at the market clearly. Most shops in the rural areas are dark and not all items are displayed well for the deaf child to point to them.

Activity 4

Practise making sentences based on the two examples given opposite and the main theme market scene.

Local lang	guage:		

Chapter three

I need to know signs of things that are around the homestead - cows, broom - so as to send my child parent-Kajiado-Ngong

The world around and far away




Environment/Area



Kitchen

.....





Chicken



Ladder




Jembe



Rake



Neighbour



House



Land



Gate

Sentences



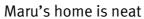
Home



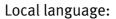
M-A-R-U




neat









House





There are three houses there.

Local language:



Shamba



near



maize



grow

The garden near the house has maize.

Local language:

house





impossible






The cow can't pass through the gate.

Local language:

Activity 1

Cow

Use the scene at the beginning of this chapter to make/sign as many sentences as possible about Maru's home.



Important places to know

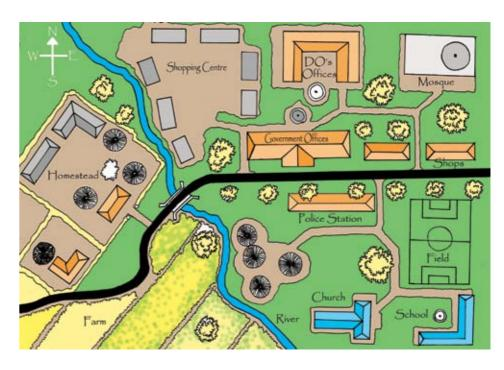


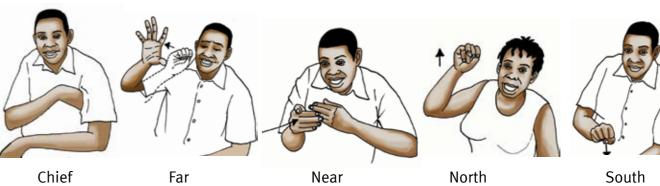
Police station



Hospital

.....













River



Direction

Sentences about the map



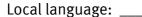




home

near

The home is near the river.







big





grow

Farm

Sukuma grows in the big farm.

Local language: _





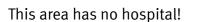


hospital



zero

Area



Local language:







Direction

school

Help me get directions to the school. Local language: _


Point to remember

Using sketches to explain directions to places such as shopping centres helps the deaf child to understand places they have not been to better.

How can I explain directions to somewhere? father to deaf youth-Kitui

Sentences









much


Kericho

A lot of tea grows in Kericho.

Local language:







Nairobi

Kenyas'capital city is Nairobi.

Local language:





Mombasa

ship

there

Many ships are in Mombasa.

Local language: _








Sugarcane

A lot of sugarcane grows in Mumias. Local language:

Sentences



Kakamega



Mombasa



far



drive



hour



eleven

I can't sign about different towns to my child

parent to lower primary child-Mumias

Kakamega is far from Mombasa, it is eleven hour's drive.

Activity 2

Use the modes of transport below to sign sentences about how to get to some places.



Matatu



Boat



Bicycle



Aeroplane



Train



Motorbike



Ship



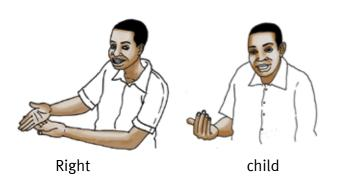
Car

Activity 3

- 1. Sign out simple sentences about various regions in Kenya and the common activities of the region.
- 2. Pick a card from the basket and sign the name of place on the card and a short story about the area (for example, how to get there, how much bus fare would be needed, what the town is famous for, etc).

Chapter four

Children's rights



Child Rights Issues

Local language: _____



Example

good


Good examples

Local language: _____













ample

Examples of rights violations



Local language:









Signs that may help you explain and sign about child protection issues



Sentences









School

good

always

It's good to always go to school. Local language: _









Night

walk

Local language: _

nothing

It's not good to walk at night.





Choose

friend

good

Keep good company.

Local language: _









Trust me

problem

there

If you have a problem, trust me.

Local language: _____


Activity 1

In groups of 4 people sign out a short drama that shows the following:

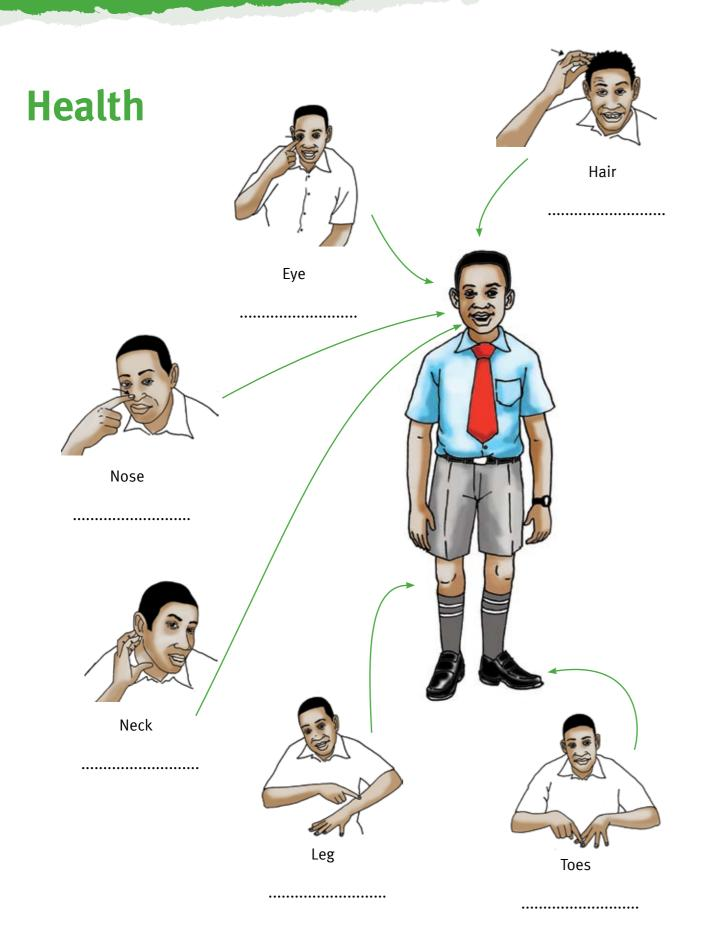
- 1. Child labour
- 2. Child denied education
- 3. A child at risk of sexual abuse
- 4. A well protected child, well advised and aware of his/her rights

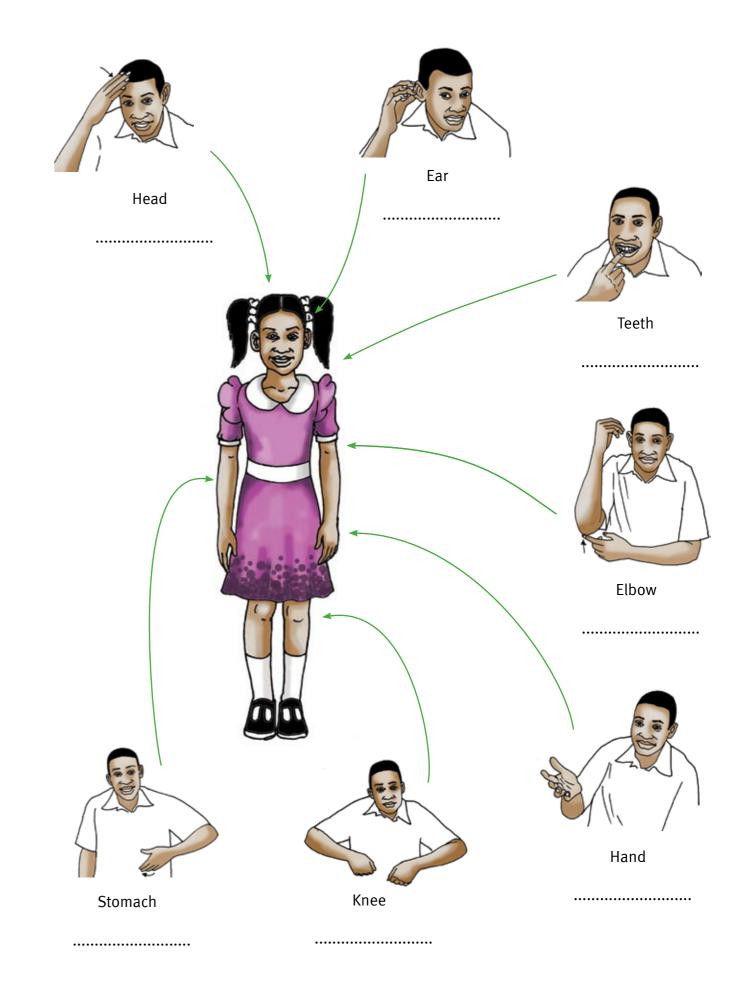
Activity 2

Sign at least <u>5 sentences</u> based on the picture below.



Chapter five





Sentences




and self care, but I do not know how to sign to her all these



good





For a strong body you must eat a balanced diet and care for the body well.

Local language: _____

Common verbs



Washing hands



Washing clothes

.....



Washing the utensils



Washing fruit

•••••



Sweep

.....

My child needs to know about body Parent – Mumias, Kenya.



Clean



.....



Cut the nails

.....

Activity 1




Sign out what happens after the picture and before the next picture.




Sign out what happens after the picture and where each person goes.

Signs of common diseases and symptoms

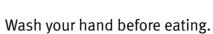


I want to understand what my child is saying for example when he is sick, how he is feeling parent, Kitui.

Sentences



before



Hand wash



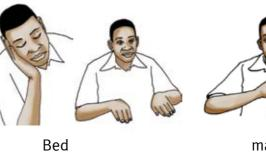


Nail cut short

always



Local language: _



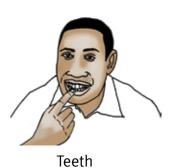
make




eat

Make your bed well.

Local language: _____









Clean your face and teeth always.

Local language: _____

Activity 2

GAME:

Divide into groups of two. One touches a part of their own body as the other signs a sentence about it.

Activity 3

Use the signs you have learnt in this theme to sign out the picture story below:



What activities does the girl not do here?





Activity 4

Use each of these signs below to make a sentence, instruction or question.







В

Key points to remember

The importance of facial expression!

Your face shows the child when you are sending them, asking a question or just speaking to inform them. Use your face to guide the child always when communicating.

Chapter six


Express yourself







feel



How are you feeling today?

You

Local language: _____

My daughter is always silent at home and easily upset.
parent, Kitui.







Sad



Angry



Worried







Serious



Indifferent



C. y



Surprise



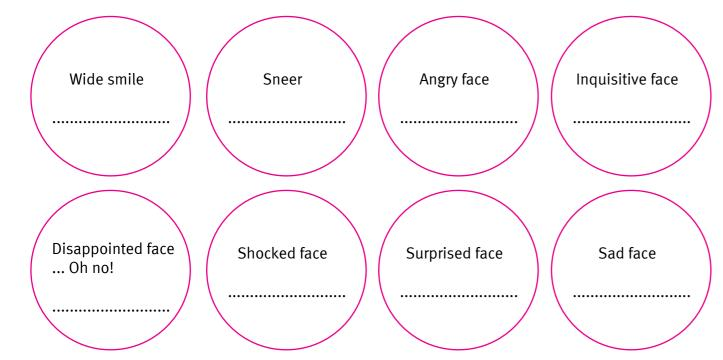
.....






Activity 1

Use your face to show the following:



Sentences


Me





more


happy



Key points to remember

To show the degree or intensity of how you feel you may have to sign the <u>emotion</u> or the <u>action</u> two or three times, or use the sign for 'more' two or three times.' See these examples below:

A) Emotion signed twice/three times in a sentence

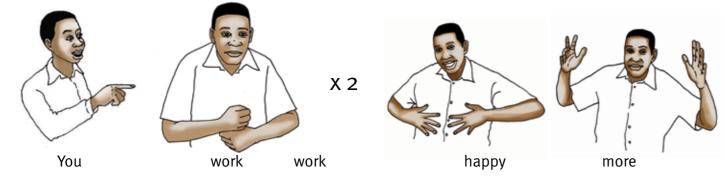


I am very happy that you passed the exam. Local language: ______

Activity 2

Sign 2 sentences with emotion signed twice like the sentence above.

B) The action signed twice/three times in a sentence




You have worked a lot and are now more happy. Local language:

Activity 3

Sign 2 sentences with the action signed twice as in the example above.

C) The use of MUCH and MORE twice in sentences



Activity 4

GAME:

In pairs, one makes facial expressions to show different emotions while the other signs out the meaning of the facial expressions.

Activity 5

Shock

.....

Sign sentences using each of the signs below in each sentence.







.....



Dead

•••••

Laugh

Bored

.....



Deaf Child Worldwide

15 Dufferin Street, London, EC1Y 8UR
Deaf Child Worldwide is the international arm of the
National Deaf Children's Society (NDCS).
NDCS is a registered charity in England and Wales
no.1016532 and in Scotland no.SC040779.

www.deafchildworldwide.org